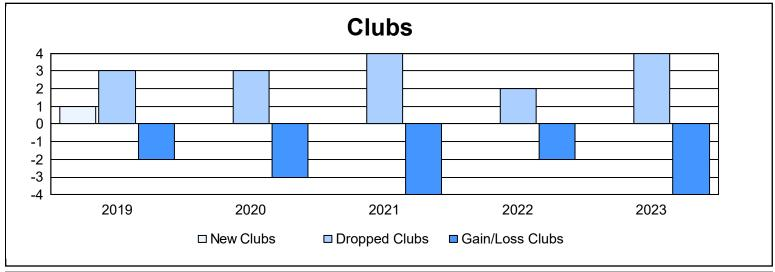
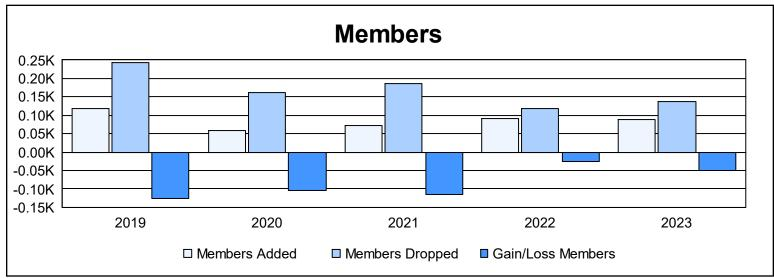
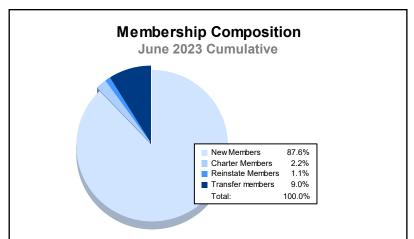
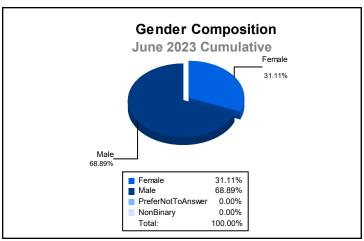
District 26 M5 As of June 2023 Cumulative

Year	New Clubs	Dropped Clubs	Gain/ Loss Clubs	New Members	Charter Members	Reinstate Members	Transfer Members	Total Member Added	Total Members Dropped	Gain/ Loss Members
2018-2019	1	3	-2	71	28	7	11	117	243	-126
2019-2020	0	3	-3	53	0	3	2	58	162	-104
2020-2021	0	4	-4	54	5	5	7	71	185	-114
2021-2022	0	2	-2	78	2	6	5	91	117	-26
2022-2023	0	4	-4	78	2	1	8	89	138	-49
Average	0	3	-3	67	7	4	7	85	169	-84









MBR0065 Page 2 of 2 8/7/2023 3:45:51PM